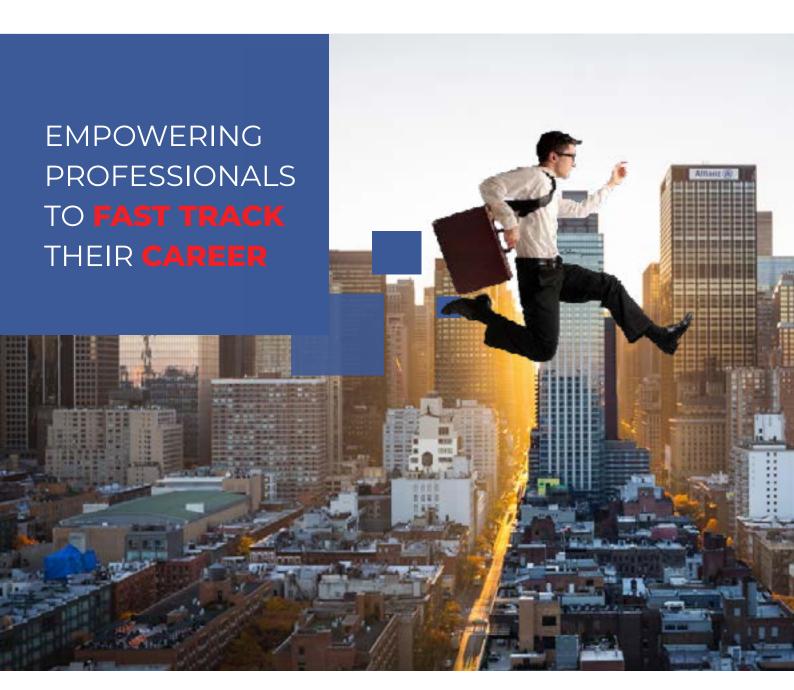




LEAN SIX SIGMA/ SIX SIGMA BLACK BELT





ALL OUR LEAN SIX SIGMA COURSES ALIGNED TO





LEADING CERTIFICATION BODIES OF LEAN SIX SIGMA

AGENDA

#	TITLE	PAGE
I.	Company Overview	04
II.	Why Choose Lean6SigmaPro	05
III.	Our List of Training	06
IV.	Fourteen Exclusive Offers	07
V.	Others Vs. Lean6SigmaPro	08
VI.	Value Add For You	10
VII.	Course Program	11
VIII.	Course Information	21
IX.	Training Commercials	24

COMPANY

ABOUT US

Lean6SigmaPro (unit of XergY pronounced as X-ERGY) is a Bengaluru based startup, one-stop solution for all your Lean Six Sigma requirements & beyond. XergY is into developing Innovative Technological Solutions for most complex problem, Consulting, Training, Certification, Mentoring & Placement.

Lean6SigmaPro's Training & Certification help professionals acquire the best knowledge in Lean Six Sigma. A course designed to help participants acquire certification from the top three International recognised certifications bodies **EXEMPLAR GLOBAL** (a member of ASQ family), Technischer Überwachungsverein (English translation: Technical Inspection Association) South Asia (TÜV SÜD), The American Society for Quality (ASQ), ISO & The International Association for Six Sigma Certification (IASSC).

Lean6SigmaPro's Consulting vertical assist organizations to **build robust processes, strengthen the quality, enhance customer satisfaction,** deliver within shorter lead-times, and reduce operating cost to positively impact profit margins, resulting in **Accelerated growth** of an organization Accurately. XergY is highly enthusiastic to enable industries like Food processing & Healthcare embraces Lean Six Sigma principles to enhance their performance levels.



"OUR MISSION IS TO HELP PROFESSIONALS & ORGANIZATIONS EMBRACE LEAN SIX SIGMA."

OUR VISION

To solve complex problems

WHY CHOOSE LEAN6SIGMAPRO

2000+
Trained & Certified

Over 2000 Professionals trained & certified

200+
World Class Projects

Experience of 200+ World class LSS Projects 10+
Exclusive Offers

Ten plus irresistible offers to help you learn better



22 MM+
Revenue Generation

Experience of \$22 MM+ Revenue generation Industries Touch Points

Experience of executing LSS in 8+ industries

OUR LIST OF TRAINING



7 QUALITY CONTROL



FAILURE MODE & EFFECT ANALYSIS



LEAN MANAGEMENT



SS/LSS YELLOW BELT



SS/LSS GREEN BELT



SS/LSS BLACK BELT



SS/LSS CONSULTANT

FOURTEEN EXCLUSIVE OFFERS







OTHERS VS. LEAN6SIGMAPRO

Features	Others	Lean6SigmaPro
Trainers Consulting Experience	Trainers with Black Belt or Master Black Belt little or no Lean Six Sig- ma Consulting Experience	Trainers with Master Black Belt certification and 16+ years of Lean Six Sigma consulting experience having delivered 200+ projects, and trained Fortune 50 companies and trained 2000+ professionals
Course Curriculum	Minimum Syllabus & no focus on Practical implementation	Exhaustive & Practically oriented Syllabus designed to help you drive projects and succeed in your corporate career
Project Driven Experiential Learning	Theory class with not much focus and exposure to Project & Practical Learning	The Course is designed with Project Driven Experiential Learning, to enable every participant with an experience of driving projects with the help of a case study.
Lean & Six Sigma	Very few elements of Lean are pushed into Six Sigma to call the course as Lean Six Sigma	Teach Lean & Six Sigma separately to help you master both the concepts
Concepts of DMADV & DFSS	Training is based on only DMAIC methodology few or no elements of DMADV methodology is covered.	Complete Along with detailed DMAIC methodology, all the critical elements of DMADV are covered, with DMADV case studies.
Minitab Practice	Nil or less than 4 hours of Minitab Practice during the training	80 hours of Minitab Practice with 50-100 Exercises with 200-500 real-life data columns to help participants to master the Minitab Concepts
Certification Recognition	Institute specific certificate or Internationally recognized Certification	Internationally Recognized Certification from TUV SUD or Exemplar Global. Support for ASQ and IASSC Certification.
Certification Guarantee	Not Guaranteed especially for Internationally recognized certifications	100% Guaranteed internationally recognized Certification

Features	Others	Lean6SigmaPro
Training Methodology	Learnt using mostly theory classes.	Learning is by fun using Games, Simulations & Practice sessions
Project for Qualifying	Either no project or a Simulation Project for project completion	Real-Life project to help you get the real-time experience of driving projects
Industry-Specific Training	Mostly two or three Industry-specific examples covered	Examples across ten industries covered
Classroom Strength	Mostly crowded with no individual focus	Limited seats with individual focus
Post-certification Support	Minimum (Skype/Phone call) or no Support	100% Support via phone/skype/face to face. 60+ Templates to help you execute the projects
Placement Assistance	Little or No Placement Assistance	Dedicated Student portal & WhatsApp group to communicate Job/Projects/Consulting Opportunities
Scholarship on Your Projects	No Scholarship for projects done at your companies	Scholarship on your projects done at your respective company
Opportunity to Earn Your Fee Back	No opportunity to earn fee back	Opportunity to earn your fee back

VALUE ADD FOR YOU



STRONG FOUNDATION

Our Simulation &
Gamified course
material coupled
with trainers with rich
consulting experience
would help you lay
a strong foundation for
your Lean Six Sigma
Journey.

USE OF CONCEPTS

Our experts would help you to start using the Lean Six Sigma concepts at your workplace which would make you proficient with the concepts & use of statistical softwares.

DRIVE PROJECTS

A Black Belt / Master Black Belt from your respective industry helps you identify a projects in your respective area of work and handhold you in driving projects.

MENTORSHIP

A successful consultant from your respective area would mentor you in LSS to help you achieve your Goal & Accelerate your career Accurately.



COURSE PROGRAM BLACK BELT

The Black Belt is an expert statistical analyst and project leader. He is a critical member of Six Sigma Programs in any organization. We intend to prepare you for this crucial role. When you complete this course, you will be ready to lead high-impact projects to successful completion. The course is one of its kind and curated by five Lean Six Sigma consultants with a cumulative experience of over 80 years and over 500 completed projects.

It includes,

- 20 hours of simulation-enabled Lean training
- 120 hours of project-enabled experiential learning of Six Sigma
- Approximately 40 hours of project assistance
- Instruction in statistics for a deeper understanding of data interpretation
- The course prepares you for high paying Lean Six Sigma consulting assignments across various industries worldwide.

Mastery in Six Sigma:

The course is an optimal blend of theory, exercises, quizzes, toolsets, real-life industry-specific examples, and practical work. It ensures that you gain supreme command over Lean Six Sigma

Execute a Real-Time Project:

Lean Six Sigma is all about driving high impact projects.

Our curriculum offers you industry-specific projects, executed through simulation-enabled experiential training. This approach prepares you to handle real-life projects. We also have a compulsory project execution at the end of the course. This approach primes you for the practical application of Lean Six Sigma in your career.

Master Minitab Software:

Master the Minitab and be ready to solve complex problems across industries. The course includes,

- Over 80 hours of Minitab practice
- Over 100 exercises
- 500+ real-life data points

Leadership & Change Management:

Lean Six Sigma Black Belts need to be adept at Leadership and Change Management. We offer dedicated training in Project Management, Change Management, Leadership, and Teaming. With these, you acquire the competence to drive projects and be agents for change at your organization. We help you with internationally recognized certification from TÜV SÜD. However, the course design enables you to pass any certification exam like the ASQ.

LEAN MANAGEMENT

1.0	Introduction to Lean	9.0	Create Flow & Respond to Pull
2.0	What is Lean & Application of Lean		(Simulation to Understand)
3.0	6S Before Lean (Simulation to Understand)	9.1	Single Piece Flow
4.0	Types of Waste		(Simulation to Understand)
	(Videos & Simulation to Understand)	9.2	Single Minute of Exchange of Dies
4.1	Different Types of Wastes		(Simulation to Understand)
4.2	Causes of Waste	9.3	Line Balancing (Simulation to Understand
4.3	Remedies of Waste	9.4	Kanban (Pull Production)
5.0	Lean Principles Introduction		(Simulation to Understand)
5.1	Identify Customers & Specify Value	9.5	Heijunka (Production Levelling)
5.2	Value Stream Mapping		(Simulation to Understand)
5.3	Create Flow	9.6	Just In Time(Simulation to Understand)
5.4	Respond to Pull	10.0	Additional Lean Tools
5.5	Pursuit Perfection	10.1	Spaghetti Diagram
6.0	Identify Customers & Specify Value	10.2	Circle Diagram
6.1	Customer – Internal & External	10.3	Total Productive Maintenance
6.2	Value Added & Non-Value Added	10.4	Andon & Visual Management
	(Simulation to Understand)	10.5	Visual Factory
7.0	Create Value Stream Mapping (VSM)	10.6	Gemba
	(Simulation to Understand)	10.7	Hoshin Kanri (Policy Deployment)
7.1	Terminologies	10.8	PDCA (Plan Do Check Act)
	(CT, FTY, RTY, CO, TPT, WIP, WIQ)	10.9	Poka-Yoke (Mistake Proofing)
7.2	Process Efficiency		(Simulation to Understand)
7.3	Customer Takt time	10.10	Root Cause Analysis
7.4	Create VSM(Simulation to Understand)	10.11	Standardized Work
7.5	Process Efficiency		(Simulation to Understand)
8.0	Create Value Stream Design (VSD)	10.12	Theory of Constraints (Introduction)
	(Simulation to Understand)		





SIX SIGMA

7.4 Customer Loyalty Metrics

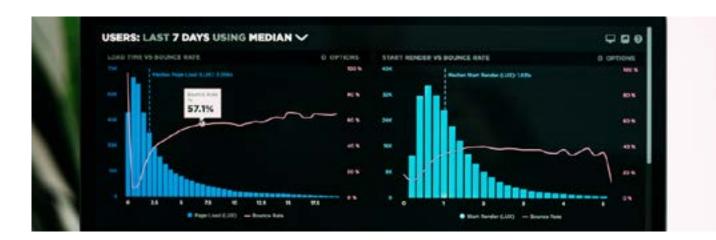
INTRODUCTION

1.0	Introduction to Quality	7.5	Leading & Lagging Indicators
2.0	Quality Leaders	7.6	Create Line of Sight
	(Juran, Deming, Shewhart, Ishikawa)	8.0	Key Business Drivers & their Impact
	(Videos to Understand)	8.1	Profit/Margin (Practice to Understand)
3.0	Cost of Quality (COQ)	8.2	Market Share
4.0	Cost of Poor Quality (COPQ)	8.3	Net Present Value (NPV)
	(Videos to Understand)	8.4	Cost Benefit Analysis (CBA)
5.0	Optimum Quality Levels	8.5	Hard & Soft Benefits
6.0	Failure Mode & Effect Analysis (FMEA)		(Practice to Understand)
6.1	Create Process FMEA	8.6	Cost avoidance & Cost reduction
	(Simulation to Understand)		(Practice to Understand)
6.2	Create Design FMEA	9.0	Organisation Goals & Six Sigma
7.0	Key Performance Measures	10.0	Balanced Score Card& Six Sigma
7.1	Key Performance Indictors	11.0	History & Evolution of Six Sigma
7.2	Customer Satisfaction	12.0	Continuous Improvement
7.3	Product Differentiation	13.0	Basics of Six Sigma

(Simulation to Understand)

14.0	Six SigmaApplications	19.2	Team Roles &Responsibilities
15.0	Types of Six Sigma Projects	19.3	Team Member Selection Criteria
15.1	DMAIC	19.4	Team Success Factors
15.2	DFSS (DMADV/IDOV)	20.0	ProjectTeam Dynamics
16.0	Organization Road Blocks		(Simulation to Understand)
16.1	Organisation Structure & Culture	20.1	Forming
16.2	Common Causes of Six Sigma Failures	20.2	Storming
16.3	Stakeholder Analysis (Six Sigma Impact)	20.3	Norming
17.0	Change Management	20.4	Performing
	(Simulation& Videos to Understand)	20.5	Team Communication
17.1	Basics of Change Management	21.0	Team Facilitation
17.2	Readiness Assessment	21.1	Motivational Technique
17.3	Communication Plans to	21.2	Team Stages & Development
	Overcome Barriers	21.3	Team Communication
18.0	Strategic Planning & Deployment	21.4	Team Leadership & Models
18.1	Importance of Lean Six Sigma	22.0	Team Dynamics
18.2	Hoshin Kanri (Policy Deployment)		(Simulation & Videos to Understand)
	(Practice to Understand)	22.1	Group Behaviour
18.3	SWOT Analysis (Practice to Understand)	22.2	Meeting Management
18.4	PEST	22.3	Team Decision Making Methods
18.5	Business Contingency Planning	23.0	Team Training (Simulation to Understand
19.0	Team Management	23.1	Need Assessment
	(Simulation & Videos to Understand)	23.2	Delivery
19.1	Team Types & Constraints	23.3	Evaluation






DEFINE

1.0	Voice of Customer & Business	10.0	Project Short &Long Terms Gain
	(Simulation to Understand)		(Practice to Understand)
1.1	Collect Customer & Business Voices	11.0	Project Risk Analysis
1.2	Eliminate Vagueness & Ambiguity	12.0	Six Sigma Project Types
1.3	VOC Clarity Table	13.0	Project Roles & Responsibilities
2.0	Kano Model (Practice to Understand)	13.1	Roles of Executive Leadership
3.0	Benchmarking	13.2	Roles of Champion
3.1	Competitive	13.3	Roles of Sponsor
3.2	Collaborative	13.4	Roles of Master Black Belt
3.3	Best Practices	13.5	Roles of Black Belt
4.0	Customer Requirements to	13.6	Roles of Green Belt & Team
	Process Requirements	14.0	Project Management & Analytical tools
4.1	Critical to X	14.1	Gantt charts
	(X-Quality, Cost, Safety or any other)	14.2	Work Breakdown Structure
4.2	CTQ Drill Down	14.3	Critical Path Method (CPM)
4.3	Quality Function Deployment		(Simulation to Understand)
	(Practice to Understand)	14.4	Project Evaluation & Review Technique
5.0	Project Section & Prioritisation	14.5	RACI model
	(Practice to Understand)	14.6	Activity Network Diagram
6.0	Process Owners & Stakeholder Analysis	14.7	Tree Diagram
7.0	Project Charter (Practice to Understand)	14.8	Matrix Diagram
7.1	Business Case	15.0	Project Scope
7.2	Problem Statement	16.0	SIPOC & Process Mapping
7.3	Project Goal Statement		(Simulation to Understand)
7.4	Project Team	17.0	Project Performance Measurement
7.5	Project Timeline	17.1	Define Performance Measurement
7.6	Project Scope	17.2	Process Critical Elements
7.7	Expected Benefits	17.3	Key Outputs
8.0	Financial Evaluation & Business Case	18.0	Project Tool Gate Review
9.0	Develop Project Metrics		

MEASURE

1.0	Process Analysis & Documentation	4.3	Stratified Sample
1.1	Process Flow Charts	5.0	Basics of Statistics
1.2	Work Instructions &Gap Analysis		(Simulation to Understand)
2.0	Types of Data & Measurement Scale	5.1	Central Tendency
	(Practice to Understand)	5.2	Dispersion
2.1	Continuous (Variable) Data	5.3	Proportion
2.2	Discrete (Attribute) Data	6.0	Introduction to Statistical Software
2.3	Nominal Data		(Minitab)
2.4	Ordinal Data	6.1	Minitab Practice
2.5	Interval Measurement	6.2	Descriptive Statistics
2.6	Ratio Measurement	6.3	Inferential Statistics
3.0	Population & Sampling	7.0	Probability
3.1	Basics of Sampling	7.1	Basic Concepts
3.2	Calculate Sample size	7.2	Independence Events
	(Practice to Understand)	7.3	Mutually Exclusive Events
4.0	Type of Samples	7.4	Addition & Multiplication Rules
	(Simulation to Understand)	7.5	Complimentary Probability
4.1	Random Sample	7.6	Occurrence of events





3.0	Statistical Distributions	13.0	Graphical Analysis
5.0	(Practice to Understand)	13.0	(Practice to Understand)
0.1	Normal	13.1	Pareto
8.1		13.2	Scatter Plot
8.2	Binominal		
8.3	Poisson	13.3	Box Plot
8.4	Chi-Square	13.4	Histogram
8.5	Student's T	13.5	Stem &Leaf Plots
8.6	F distribution	13.6	Time Series Plot
8.7	Hypergeometric	13.7	Run Chart
8.8	Bivariate	13.8	<i>y</i> (<i>y</i> , , , , , , , , , , , , , , , , , , ,
8.9	Exponential	13.9	Graphical Summary
8.10	Lognormal	14.0	Metrology
8.11	Weibull	14.1	Elements of Metrology
9.0	Probability of Distributions	14.2	Calibration System
	(Practice to Understand)	14.3	Traceability &Reference Standards
9.1	Frequency Distribution	14.4	Control & Integrity of Standards
9.2	Cumulative Frequency Distribution	15.0	Variations & Measurement
9.3	Inverse Cumulative Frequency Distribution		System Analysis
0.0	Central Limit Theorem	15.1	Understanding Variations
	(Simulation to Understand)		(Simulation to Understand)
1.0	Measurement & Data Collection	15.2	Measurement System Analysis (MSA)
11.1	What is Measurement	15.2	2.1 Discrimination
11.2	Operation Definition	15.2	2.2 Accuracy
2.0	Data Collection Plan	15.2	2.3 Precision
	(Simulation to Understand)	15.2	2.4 Stability
12.1	Check Sheets	15.3	GRR for Continuous data
12.2	Data Coding		(Simulation to Understand)
12.3	Data Cleaning	15.4	GRR for Discrete Data
12.4	Data Collection Pitfalls		(Simulation to Understand)
12.5	Avoid Data Collection Pitfalls	15.5	Control Charts & Stability
12.6	Seasonality Effect on Data		(Simulation to Understand)

12.7 Data Collectors Training

16.0	Measurement Systems to	18.0	Process Capability in Detail
16.1	Sales & Marketing		(Practice to Understand)
16.2	Engineering	18.1	Natural Process Limits &
16.3	Supply chain & Management		Specification Limits
16.4	Research & Development	18.2	Design & Conducting Process
16.5	Customer Satisfaction		Capability Studies
17.0	Baseline Process Performance	18.3	Specifications, Sampling Plan,
	(Practice to Understand)		Stability & Normality
17.1	Baseline Discrete Data (DPU, DPO,DPMO)	18.4	Capability for Normal & Non-Normal Data
17.2	Baseline Continuous Data	18.5	Process Performance (PPM, DPU, DPMO)
	(Cp, Cpk, Pp, Ppk, Cpm)	18.6	Transformations
17.3	Sigma Value (Short term & Long term)		(Box-Cox & Johnson transformation)
17.4	Sigma Shift (Short term Vs Long term)	18.7	Capability for Discreet Data

ANALYZE

1.0	Identify Potential Causes	5.0	Confidence Interval, Risk & P value
	(Practice to Understand)	6.0	Hypothesis Testing - Null & Alternate
1.1	Brain Storming	6.1	Significance of Confidence Level
1.2	Affinity Diagram	6.2	Significance of Power
1.3	Cause & Effect Diagram	6.3	Statistical & Practical Significance
1.4	Five Whys?	6.4	Sample Size for Hypothesis Tests
2.0	Process Analysis	6.5	Point & Interval Estimates
2.1	Value Stream Mapping (Recap from Lean)	6.6	Contingency Tables
3.0	Data Analysis	7.0	Alpha & Beta Risks
4.0	NormalCurve & Normality Test		(Practice to Understand)





8.0	Hypothesis with Normal Data		(Practice to Understand)
	(Practice to Understand)	17.0	Residual Analysis (Practice to Understand)
8.1	1 Sample T	18.0	Multivariate Tools
8.2	2-Sample T		(Practice to Understand)
8.3	Paired T	18.1	Factor Analysis
8.4	One-Way Anova	18.2	Item Analysis
8.5	Test of Variance	18.3	Discriminant Analysis
9.0	Hypothesis with Non- Normal Data	18.4	Simple & Multiple Correspondence Analysis
	(Practice to Understand)	19.0	Design of Experiments
9.1	1 Sample Sign		(Practice to Understand)
9.2	1 Sample Wilcoxon	19.1	Need for DOE
9.3	Mann – Whitney	20.0	Terminologies
9.4	Kruskal- Wallis	20.1	Factors, Levels, Response, Treatment
9.5	Mood's Median	20.2	Blocks, Randomisation, Effects & Replication
10.0	Hypothesis with Discrete Data	20.3	DOE Plots: Main Effect & Interaction Plots
	(Practice to Understand)	20.4	Confounding
10.1	1 Proportion	21.0	DOE Designs
10.2	2 Proportions	21.1	Full Factorial Experiments
10.3	Chi-Square Chi-Square		(Practice to Understand)
11.0	Multi Vari Chart (Practice to Understand)	22.0	Fractional Factorial
12.0	Correlation & its Terminologies		(Practice to Understand)
	(Practice to Understand)	23.0	Latin Square Designs
13.0	Correlation & Causation	24.0	Balanced & Orthogonal Arrays
	(Practice to Understand)	25.0	Taguchi's Design
14.0	Regression Analysis	26.0	Confounding
	(Practice to Understand)		
15.0	Linear & Non-Linear Regression		
	(Practice to Understand)		

Simple & Multi-Linear Regression

16.0

IMPROVE

. 0	Generate & Evaluate Ideas	3.0	Error Proofing
	(Simulations to Understand)	3.1	Prevention & Detection
1.1	Brain Storming	3.2	Mistake Proofing &Examples
1.2	SCAMPER	4.0	Assess Risk FMEA (Recap)
1.3	Six Thinking Hats	5.0	Piloting & Implementation
1.4	Benchmarking	5.1	Pilot Solutions
1.5	doHow	5.2	Pilot Location
1.6	Lean Solutions	5.3	Pilot Success Criteria
1.7	TRIZ (Introduction)	6.0	Implementation
2.0	Selecting Best Solution	6.1	Plan for implementation
	(Practice to Understand)	6.2	Stakeholder Analysis
2.1	Multi-Voting	6.3	Communication Plan
2.2	Pay-off Matrix	6.4	Implementation
2.3	Criteria Matrix		

CONTROL

1.0	What is Process Control?	5.0	Analyse Control Charts	
2.0	Different Types of Process controls	6.0	Control Plan	
3.0	Response Plan & Reaction Plan	7.0	Visual Control	
4.0	Statistical Process Control	8.0	Sustain Improvements	
	(Practice to Understand)	8.1	Lesson Learnt	
4.1	Monitoring, Controlling of	8.2	Documentation	
	Process Performance	8.3	Trainings	
4.2	Identify & Select Critical Process Parameters	8.4	Ongoing Evaluation	
4.3	Subgrouping & Rational Subgrouping	9.0	Benefit Computation	
4.4	SPC- Continuous Data	10.0	Project Closure	
	(I-MR, Xbar R, X bar S)	11.0	Celebration	
4.5	SPC – Discrete Data (C,U,P,NP charts)			

DFSS

1.0	Common DFSS/DMADV Methodologies	2.3	Design for Manufacturability	
1.1	Define	2.4	Design for Test	
1.2	Measure	2.5	Design for Maintainability	
1.3	Analyze	3.0	Robust Design	
1.4	Design	3.1	Robust Product Design	
1.5	Validate	3.2	Tolerance for Design	
2.0	Design for X (DFX)	3.3	Statistical Tolerancing	
2.1	Design Constraints	3.4	Robust Process Design	
2.2	Design Cost			

COURSE INFORMATION

DURATION

Class Room Training: 14 Days – 140 Hours + 40 Hours of Project Guidance

Online Training: 28 days - 140 Hours

OBJECTIVE

To enable participants with the necessary knowledge, methodologies & skills required to drive & mentor DMAIC Lean Six Sigma Black Belt projects in their respective industry.

WHO SHOULD ATTEND?

- Professionals with 4+ years of experience.
- Any Professionals thoughtful to accelerate their corporate career.
- Anyone who wants to consider Lean Six Sigma their career.
- Certified Black Belts looking to equip them to be able to drive projects.
- Professionals seeking Lean Six Sigma knowledge rather than just certification.

PROJECT ASSISTANCE

Free Assistance from an expert from your respective discipline.

ESSENTIALS

Certified Green Belts with minimum of 1 year as Green Belts or Professionals with 4+ years of Industry experience.

TRAINER'S PROFILE

- Certified Master Black Belt
- 16+ years in the field of Lean Six Sigma
- Full-time Consultant & Passionate Trainer
- Executed/Mentored 200+ Lean Six Sigma Projects
- Trained 2000+ professionals across industries
- Corporate Lean Six Sigma Training for fortune 50 Companies

ALIGNED & CERTIFICATION BY

- **Exemplar Global*** (A member of ASQ family)
- **TÜV SÜD*** (Technischer Überwachungsverein [English translation: Technical Inspection Association] South Asia)
- ASQ** (The American Society for Quality)
- IASSC** (The International Association for Six Sigma Certification)
 - *included in the commercials.
 - **ASQ/IASSC Certification cost is not included in the commercials.

CERTIFICATION PROCEDURE

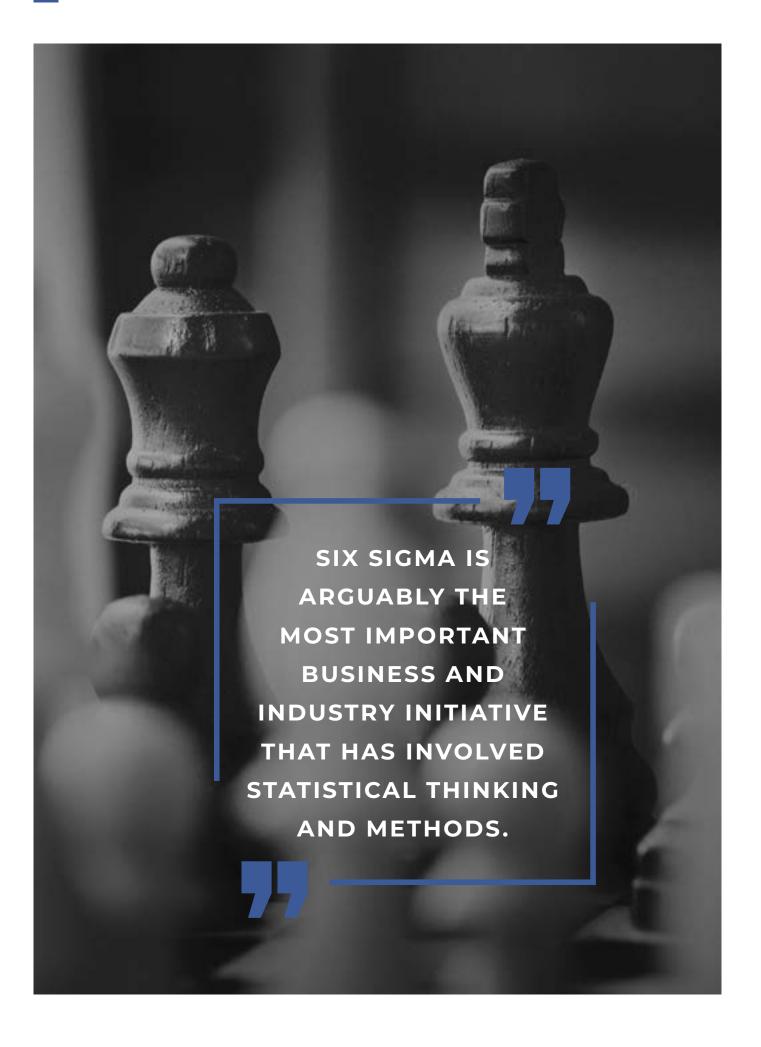
- Attend 140 hours of instructor led training.
- Successful completion of Black Belt certification exam conducted by TÜV SÜD and Exemplar Global with 60% marks

(at the end of the 10th day).

- Submission of the project (within eight months from the date of completion of the course).

COURSE FEE INCLUDES

- 100% Placement assistance
- Refresher training at no charges
- Sample Question papers with solutions
- Support in executing the project for two year
- Industry-specific Lean Six Sigma case studies
- Lifetime access to Student Portal of Lean6SigmaPro Page
- Minitab Training & 80+ hours of extensive practice
- Examination & Certification Cost (for TÜV SÜD or Exemplar Global)
- Exclusive invite to attend Black Belt project presentations
- Mentorship & Assistance to accelerate your corporate career
- One hundred forty hours of Project Enabled Experiential Learning
- Lunch & refreshment during the training (Only for classroom sessions)
- Pay just the differential amount when you take up Lean Six Sigma Black Belt training in future.



TRAINING COMMERCIALS

Scope of Work Lean Six Sigma Six Sigma

1. Train, Certify & Coach 01 participant as Lean Six Sigma/ Six Sigma Black Belt at ₹ 72,667 Lean6SigmaPro training location.

₹72,667 ₹70,667

2. Support in executing one project for certification & assist additional projects for a period of 24 months

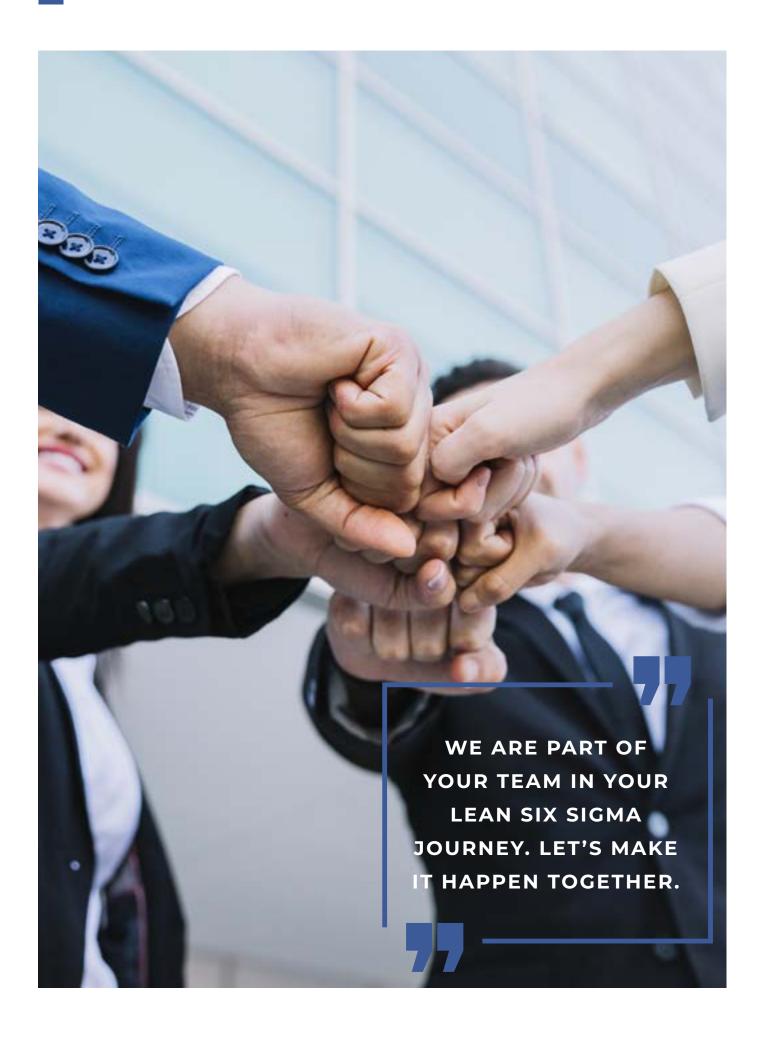
Price After Discount for Classroom Training (Inclusive of all) ₹ 58,800 ₹ 56,800

Price After Discount for Online Training (Inclusive of all) ₹ 44,800 ₹ 42,800

Note:

- 1. Certification is from Exemplar Global (a member of ASQ family) TÜV SÜD South Asia (A globally recognized certifying agency for Lean Six Sigma).
- $2. \quad \text{Click $\underline{\text{https://lean6sigmapro.com/Home/LeanSixSigmaBlackBelt}$ for training calendar.} \\$
- 3. The number of seats is limited and on first come first serve basis & Registration closes five days prior scheduled start date.
- 4. ASQ & IASSC certification cost is not part of the commercials however, five mock exams would be provided to help you prepare for the exam.
- 5. Taxes at actual.

Our Other Trainings	Original Price	Discounted Price	Discounted Price
		(Classroom)	(Online)
7 Quality Control	₹ 8,800	₹ 4,800	₹ 3,900
Failure Mode & Effect Analysis	₹ 8,800	₹ 4,800	₹ 3,900
Lean Management	₹ 11,733	₹ 8,800	₹ 8,800
Lean Six Sigma Green Belt	₹ 33,000	₹ 28,800	₹ 19,800
Six Sigma Green Belt	₹ 31,000	₹ 26,800	₹ 17,800
Lean Six Sigma Yellow Belt	₹ 19,733	₹ 14,800	₹ 11,700
Six Sigma Yellow Belt	₹ 17,066	₹ 12,800	₹ 11,100
Integrated Lean Six Sigma Green Belt + Black Belt	₹ 80,667	₹ 64,800	₹ 49,800
Integrated Six Sigma Green Belt + Black Belt	₹ 78,667	₹ 62,800	₹ 47,800
Lean Six Sigma Consultant Program	₹ 2,20,000	₹ 1,40,000	NA





Join us to
Accelerate
your career
Accurately.

IF IT IS LEAN SIX SIGMA, IT HAS TO BE Lean6SigmaPro

Office Address

2nd floor, MSR Building, Haralur Main Road, off Sarjapura Road, Bengaluru - 560103

Phone

+91 77607 55882

Email

info@xergy.co.in

\M/ahsite

www.lean6sigmapro.com



